Technical data sheet

DML

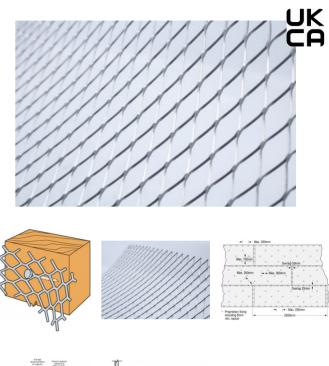
Expanded Metal Lathing




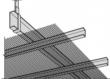
Ideal for use as a general reinforcement mesh.

DML Expanded Metal Lathing is widely used as a backing to help prevent cracks occurring where different materials meet.

Available in galvanised for internal use and stainless steel for external use.









Technical data sheet

DML

Expanded Metal Lathing



Technical Data

DML

| References | Material | Dimensions [mm] |
|------------|-----------------|-------------------|
| DML26/10 | Galvanised | 2400 x 695 x 0.40 |
| DML26S/5 | Stainless Steel | 2400 x 695 x 0.40 |

DML

